

LITHIUM IRON PHOSPHATE BATTERY

FEATURES Lithium Iron Phosphate (LiFePO4): the Safest Lithium Technology. Integrated Battery Management System(BMS). SOC LED.

PERFORMANCE Long Cycle Life > 2000 cycles @ 100% DOD.

High Density, High Discharge Current, High Temperature Range.

Low Weight, Free Maintenance.

Fast Charging.

Environment Friendly.



HA-LFP-12.8-375(12.8V375Ah)

BATTERY DATA SHEET

Electrical Parameters		
Nominal Voltage	12.8V	
Rated Capacity	375Ah	
Energy	4800Wh	
Resistance	≤4m Ω	
Efficiency	99%	
Cycle Life	>2000cycles @ 0.5°C,100% DOD	
Self Discharge	<2% per Month	
Cells in Parallel	4S/4P	

Discharge Parameters		
Continuous Discharge Current	250A	
Max. Discharge Current	1500A(<5seconds)	
Pulse Discharge Current	1500A	
Recommended Volt. Disconnect	10V	
BMS Discharge Cut-off Voltage	10V	
Short Circuit Protection	200~600 μs	

Compliance Certificate		
Certifications	UL1642	
	CE	
	IEC62133 & CB	
	KC	
	BIS	
Shipping Classification	UN3480, Class 9, UN38.3	

Mechanical Parameters		
Dimension(L x W x H)	375x 330x 266 mm±2mm	
	14.8x 13.0x 10.5"	
Weight	45.8kg (100.76lbs)	
Terminal Type	M8	
Battery Housing	ABS plastic Case, UL-94 V0	
Housing Protection	IP65	
Cell Type-Chemistry	LiFePO4 Cylindrical Cell	
SOC Display	LED Indicator	

Charge Parameters		
Charge Method	CC-CV	
Charge Voltage	14.4~14.8V	
Recommended Float Voltage	13.8V	
Recommended Charge Current	125A	
Maximum Charge Current	125A	
BMS Charge Cut-off Voltage	15.6V	

Temperature Parameters

BMS High	Temperat	ure Cut-off
31 8	IFC	(6

Discharge Temperature

Charge Temperature

Storage Temperature





80°C(176°F)



-30 to 60°C (-22 to 140°F)

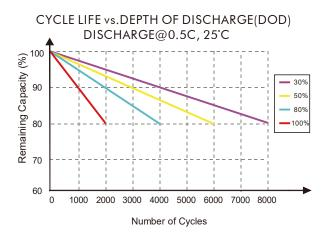
-40 to 60°C(-40 to 140°F)

0 to 45°C (32 to 113°F)

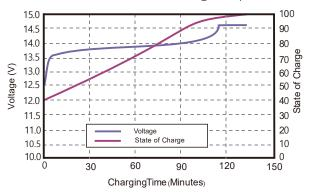




Performance Charateristics

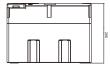


STATE OF CHARGE CURVE @0.5C, 25 °C



Battery Dimension









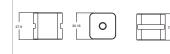
- Description of LED lights on

 1. After the protection board is connected to the battery, the LED lamp is steady on when the battery voltage is normal.

 2. When battery voltage ≥12.6V, the LED is steady green

- 2. When battery voltage ≥12.6V, the LED is steady green
 3. 11.0VS Battery voltage ≥12.6V, the LED is steady orange
 4.8.8V≤ Battery voltage <1.0V, LED steady red
 5.Battery voltage <8.8V, LED is still bright red
 6.When the discharge current exceeds 270A, the LED red light flashing continuously, 3S after the shutdown discharge, recovery condition is to disconnect the load or charge.
 7. when the charging current exceeds 270A, the LED red light continues to blink, 3S after the shutdown of charging, recovery conditions for disconnected load or charging.
 8. When the temperature is too high, the LED indicating state does not change, and when the temperature is lifted, it will return to the original state.
- 9.when the battery short circuit (protection plate discharge protection), LED off is not bright

M8 - 1.0x 8mm Threaded Hole



Battery Recycle



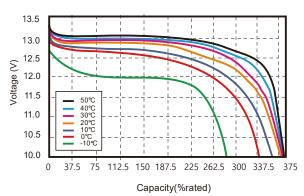




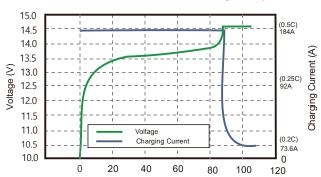
NOTE: Do Not Mix With Sealed Lead Acid Batteries When Recycling.

See Haidi User's Manual for Proper Operation. © 2020, Haidi Energy Technology Co., Ltd. All Rights Reserved.

DISCHARGE CAPACITY at VARIOUS TEMPERATURES DISCHARGE @0.5C



CHARGING CHARACTERISTICS @0.5C, 25°C



Battery Applications

- + Data Center UPS
- + Telecom Backup Power
- + Military Power Supply
- + Solar Energy Storage System
- + Solar Street LED Lightings
- + Autonomously Guided Vehicles (AGVs)
- + Industrial Robotics & Handling Equipment
- + Aerial Work Platform
- + Floor Cleaning Machines
- + Power Tools, Lawn Mower
- + Electric Bike & Motorcycles
- + Electric Mobilities (E-scooters, Wheelchair)
- + Golf Trolley & Golf Carts
- + Medical Devices
- + Electric Ships
- + Passenger Vehicles